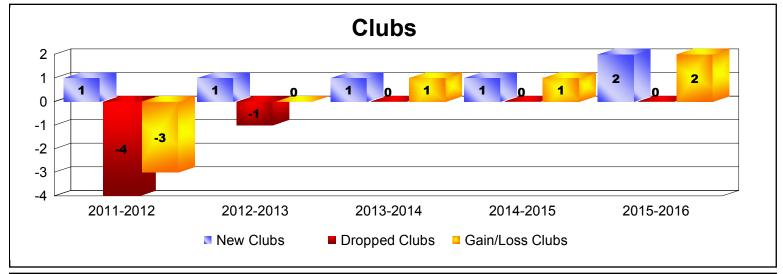
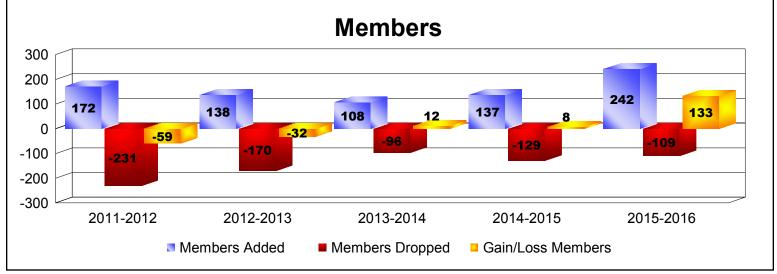
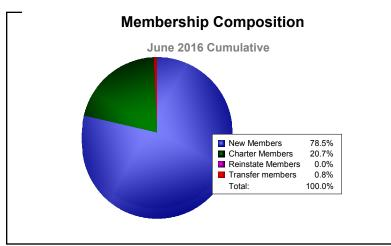
District B 5

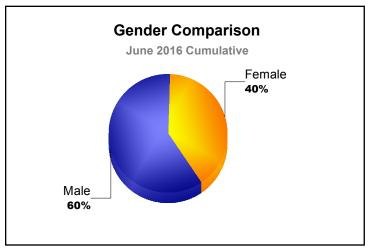
As of June 2016 Cumulative

Year	New Clubs	Dropped Clubs	Gain/ Loss Clubs	New Members	Charter Members	Reinstate Members	Transfer Members	Total Member Added	Total Members Dropped	Gain/ Loss Members
2011-2012	1	-4	-3	125	25	15	7	172	-231	-59
2012-2013	1	-1	0	91	24	20	3	138	-170	-32
2013-2014	1	0	1	79	22	3	4	108	-96	12
2014-2015	1	0	1	92	34	11	0	137	-129	8
2015-2016	2	0	2	190	50	0	2	242	-109	133
Average	1	-1	0	115	31	10	3	159	-147	12









MBR0065 Page 1 of 1 9/15/2016 10:46:32AM